Painting Pastel Landscapes Like Jeremy Ford: A Comprehensive Guide

Jeremy Ford is one of the world's leading pastel artists, known for his stunningly realistic and atmospheric landscape paintings. His work has been featured in numerous exhibitions and publications, and he has taught workshops to students all over the world.



Painting Pastel Landscapes by Jeremy Ford

★★★★★ 4.7 out of 5
Language : English
File size : 176196 KB
Screen Reader : Supported
Print length : 96 pages



In this comprehensive guide, we will explore the techniques and materials used by Jeremy Ford to create his beautiful pastel landscapes. We will cover everything from choosing the right pastels and paper to mastering blending and layering.

Choosing the Right Pastels and Paper

The first step in painting pastel landscapes is choosing the right pastels and paper. Ford uses a variety of pastels, including soft pastels, hard pastels, and pastel pencils. He also uses a variety of papers, including sanded paper, velour paper, and pastelbord. Soft pastels are the most commonly used pastels for landscape painting. They are easy to blend and layer, and they can be used to create a wide range of colors and textures. Hard pastels are more difficult to blend, but they can be used to create sharper lines and details. Pastel pencils are a good choice for drawing fine lines and details.

The type of paper you choose will also affect the look and feel of your pastel painting. Sanded paper has a rough surface that helps to hold the pastels in place. Velour paper has a smooth surface that allows the pastels to blend more easily. Pastelbord is a thick, durable paper that is ideal for large pastel paintings.

Mastering Blending and Layering

Blending and layering are two essential techniques for creating realistic and atmospheric pastel landscapes. Ford uses a variety of blending tools, including stumps, tortillons, and blending brushes. He also uses a variety of layering techniques to create depth and interest in his paintings.

To blend pastels, simply rub a blending tool over the area you want to blend. This will help to smooth out the colors and create a more seamless transition. You can also use a blending brush to create softer, more subtle blends.

To layer pastels, simply apply one layer of pastel over another. You can use different colors and values to create depth and interest. You can also use blending tools to soften the edges of each layer.

Creating Depth and Atmosphere

One of the most important aspects of landscape painting is creating depth and atmosphere. Ford uses a variety of techniques to create depth in his paintings, including aerial perspective, overlapping, and value contrasts.

Aerial perspective is the technique of making objects in the distance appear lighter, cooler, and less distinct than objects in the foreground. This helps to create the illusion of depth and distance in the painting.

Overlapping is another technique that can be used to create depth. By overlapping objects in the painting, you can create the illusion that they are in front of or behind each other.

Value contrasts can also be used to create depth. By using a variety of light and dark values, you can create the illusion of form and volume in the painting.

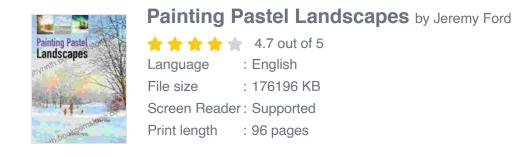
Painting pastel landscapes is a rewarding and challenging experience. By following the techniques and materials used by master pastel artist Jeremy Ford, you can create beautiful and atmospheric pastel landscapes of your own.

Here are some additional tips for painting pastel landscapes like Jeremy Ford:


- Start with a clear idea of what you want to paint. This will help you to choose the right colors and values.
- Use a variety of pastels to create a range of colors and textures.
- Master blending and layering techniques to create depth and interest.

- Use aerial perspective, overlapping, and value contrasts to create depth and atmosphere.
- Be patient and practice regularly. The more you paint, the better you will become.

With practice, you can learn to paint pastel landscapes that are as beautiful and atmospheric as those of Jeremy Ford.








Stackin' Paper Part War Ready: A Comprehensive Guide to the Ultimate Money-Making Machine

In today's competitive financial landscape, finding reliable and effective ways to generate income is crucial. Enter Stackin' Paper Part War Ready, an innovative platform...



Dennis Valder: Unveiling the Enchanting World of Cuba's Underground Music Scene

In the heart of Havana's bustling streets, where the rhythms of salsa and son fill the air, there exists a vibrant and enigmatic underground...